

DETAIL A

DETAIL B

FRONT ELEVATION - SCALE: ³/₈" = 1'-0"

-Multi-piece shower module shall be constructed of gelcoat/fiberglass with full integral plywood backing and have a stainless steel trench drain grate.

34"

ิด <u>6</u>

4"

-Available in various threshold heights -Molded, five piece gelcoat/fiberglass

unlimited accessory placement

-"Eight Inch Tile" wall finish, white (standard) -Integral full wood backing for strength and

***OTHER THRESHOLD HEIGHTS**

AVAILABLE UPON REQUEST UNIT

HEIGHT

81-1/2"

82-1/2"

* - SEE BACK FOR DETAIL SECTIONS

THRESHOLD

HEIGHT

1" MIN.

2" MAX.

shower module

79¹/2"

DETAIL D

MODEL # 5LES26333A1FTT

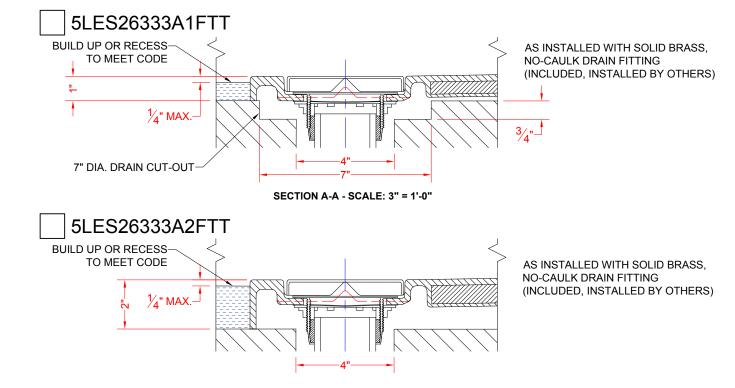
5LES26333A2FTT

-Rough-In: Stud opening +1/4" -0" Nominal Dimensions. C.S.I. FORMAT SPECIFICATION TEXT AVAILABLE

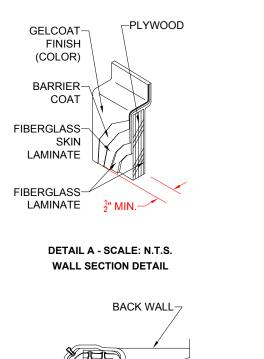
PRODUCT SPECIFICATIONS:

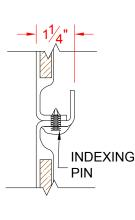
ASSEMBLY VIEW - N.T.S.

C.S.I. FORMAT SPECIFICATION TEXT AVAILABLE		
PRODUCT INFORMATION: -Accessories: Factory installed, unless prone to damage during installation/shipping. Polished chrome/satin stainless standard, others available. -Colors: White as standard, others to match any major fixture manufacturer, also available with sprayable solid surface in many colors -Custom curb heights, other than shown, are available (between min. and max.)	ACCESSORIES: INSTALLED BY OTHERS: -Grab bar -Seat, folding -Mixing valve, pressure balanced, lever handle, preplumbed tree to supply elbow -Curtain and rod -T-Shaped Rubber WaterStopper Kit -Caulkless drain (included)	CODES: Designed and manufactured in compliance with the following standards and codes: -A.N.S.I. Z124.2 Standards for Plastic Showers -I.P.C. International Plumbing Code -U.P.C. Uniform Plumbing Code -A.D.A. Accessibility Guildelines for Buildings and Facilities -A.N.S.I. A117.1 Accessible and Usable Buildings and Facilities NOTICE OF LIMITATION:
We reserve the right to make revisions without notice in the design of fixtures or in packaging unless this right has specifically been waived at the time the order is accepted.		page 1 of 2



SECTION A-A - SCALE: 3" = 1'-0" **OTHER THRESHOLD HEIGHTS AVAILABLE UPON REQUEST**



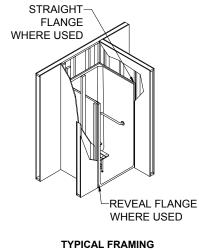


DETAIL B - SCALE: NTS

BACK WALL JOINT DETAIL

MATING WALL

CONNECTION





BEST BATH SYSTEMS INC. www.best-bath.com 1-800-727-9907

DETAIL C - SCALE: NTS WALL JOINT DETAIL

SIDE WALL

CONNECTION CLIP

RATCHETING SURFACE

> DETAIL D - SCALE: NTS PAN JOINT DETAIL

POCKET

PAN INDEXING

page 2 of 2