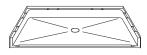
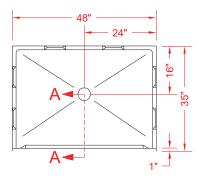
MODEL: P4834B5B*

ALL ACCESSORIES OPTIONAL

BARRIER Free



PERSPECTIVE VIEW - N.T.S. MODEL SHOWN HERE AS:



TOP VIEW - SCALE ³/₈" = 1'-0"



Features:

-Molded, one piece gelcoat/fiberglass shower pan

-Available in various threshold heights -On all threshold heights 1-1/2" or taller, no mud set is required

-On all threshold heights 1-1/4" or shorter, no mud set is required and an anchoring adhesive kit is supplied

$\begin{array}{c} 1^{"} \\ \uparrow \\ z \\ \downarrow \\ \end{array}$

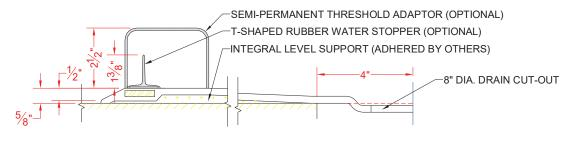
FRONT ELEVATION - SCALE: $\frac{3}{8}$ " = 1'-0"

	UNIT HEIGHT	THRESHOLD HEIGHT
MODEL#	Y	Z*
P4834B5B	5-5/8"	5/8" MIN.
P4834B2B	7"	2" MAX.

*OTHER THRESHOLD HEIGHTS AVAILABLE UPON REQUEST

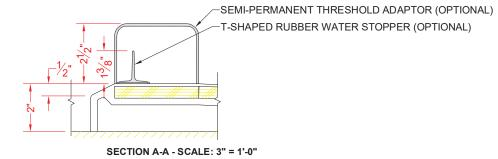
* - SEE BACK FOR DETAIL SECTIONS

PRODUCT SPECIFICATIONS: -One piece shower pan shall be constructed of gelcoat/fiberglass -Rough-In: Stud opening + 1/4"-0" Nominal Dimensions. C.S.I. FORMAT SPECIFICATION TEXT AVAILABLE			
PRODUCT INFORMATION: -Colors: White as standard, others to match any major fixture manufacturer, also available with sprayable solid surface in many colors	ACCESSORIES: <u>INSTALLED BY OTHERS:</u> -T-Shaped Rubber WaterStopper Kit -Semi-permanent Threshold Adaptor -Caulkless drain	CODES: Designed and manufactured in compliance with the following standards and codes: -A.N.S.I. Z124.2 Standards for Plastic Showers -I.P.C. International Plumbing Code -U.P.C. Uniform Plumbing Code	
BARRIER FREE Image: Second		page 1 of 2	



SECTION A-A - SCALE: 3" = 1'-0"

P4834B2B



****OTHER THRESHOLD HEIGHTS AVAILABLE UPON REQUEST****

