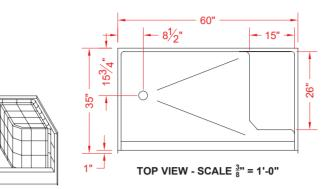
MODEL: PSS6034

ALL ACCESSORIES OPTIONAL

Remodeler





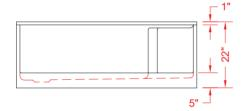
PERSPECTIVE VIEW - N.T.S. MODEL SHOWN HERE AS: LEFT HAND

Features:

-Gelcoat/fiberglass one piece shower pan -Six inch Simulated Tile wall finish, white (standard)

-Integral full wood backing for strength and unlimited accessory placement

-The authentic look of ceramic tile without the grout



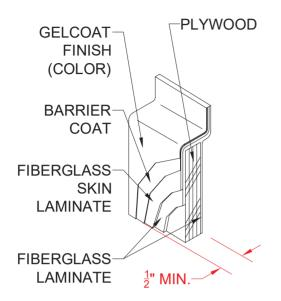
FRONT ELEVATION - SCALE: $\frac{3}{8}$ " = 1'-0"

* - SEE BACK FOR DETAIL SECTIONS

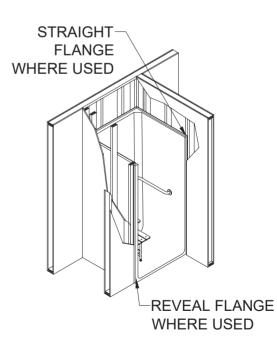
PRODUCT SPECIFICATIONS: -Seat shower pan shall be constructed of gelcoat/fiberglass with full integral plywood backing in the walls -Rough-In: Stud opening +1/4" -0" Nominal Dimensions. C.S.I. FORMAT SPECIFICATION TEXT AVAILABLE CODES: PRODUCT INFORMATION: ACCESSORIES: -Accessories: Factory installed, unless prone to **INSTALLED BY OTHERS:** Designed and manufactured in compliance with damage during installation/shipping. Polished -Grab bar the following standards and codes: -Mixing valve, pressure balanced, lever handle, chrome/satin stainless standard, others available. -A.N.S.I. Z1241.2 Standards for plastic Bathtubs preplumbed tree to supply elbow -Colors: White as standard, others to match any and Showers -Curtain and rod -I.P.C. International Plumbing Code major fixture manufacturer, also available with -Caulkless Drain -U.P.C. Uniform Plumbing Code sprayable solid surface in many colors NOTICE OF LIMITATION: **BARRIER FREE** ARCHITECTURALS INC. We reserve the right to make revisions without notice in the design of fixtures or in packaging unless this right has specifically been waived at the time the order Architectural Products for Barrier Free Living is accepted. (877) 717-7027 www.barrierfree.org page 1 of 2 REV. 02/15

PSS6034

Remodeler



DETAIL A - SCALE N.T.S. WALL SECTION DETAIL



DETAIL D - SCALE N.T.S. TYPICAL FRAMING DETAIL

